

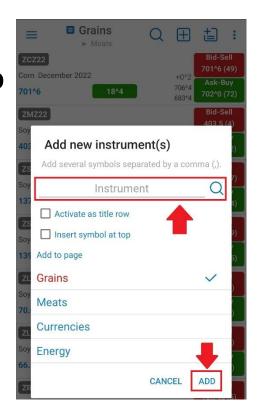


# 1. Add your quotes

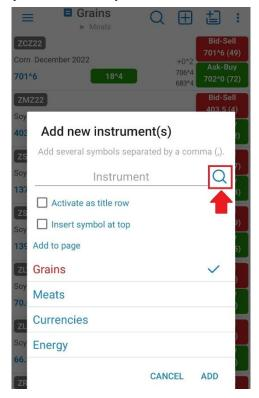
After you log in, you are automatically redirected to the **Quotes Monitor Screen**.

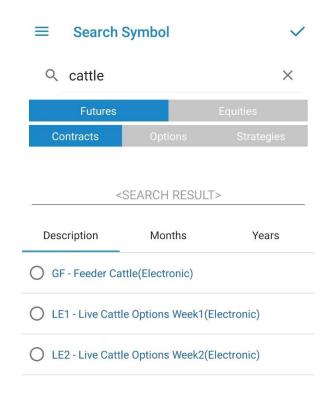
## **Quick Add Quotes**





## **Add Quotes using Symbol Search**

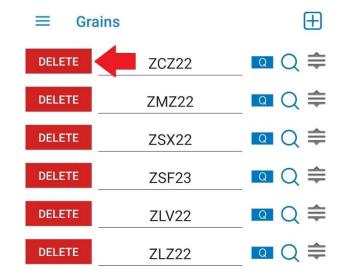




## **Edit/Delete Quotes**

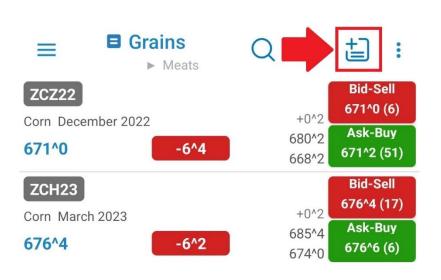
- ➤ Edit Quotes: tap > Edit > edit instrument/(s) > Back Button
- ➤ Delete Quotes: tap **DELETE** > Back Button

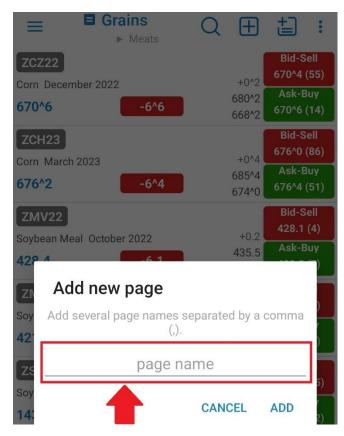




#### **Create page**

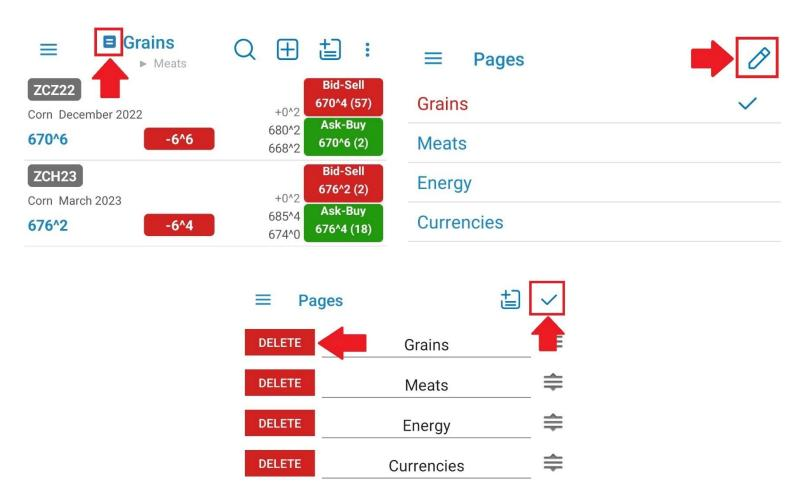
➤ Tap 📛 > type page name > ADD





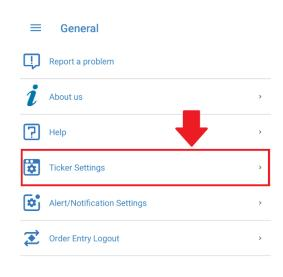
## **Edit/Delete pages**

- ➤ Edit page/(s): tap == to bring up a list of existing page > **EDIT** > edit page name > ✓
- ➤ Delete page(s): tap **DELETE** > ✓

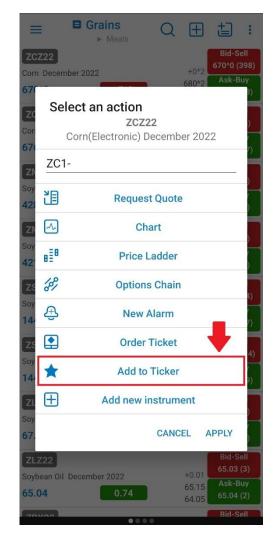


#### **Add to Ticker**

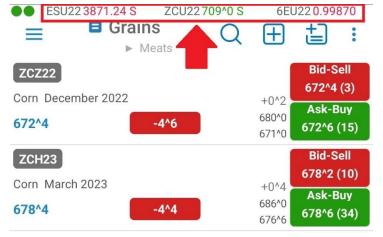
- you can monitor your favorite quotes in a Ticker view available at the top of your app
- your favorite quotes can be edited from General > Ticker Settings> Edit Your Favorite Quotes
- ➤ you can quickly add any quote to your Ticker using the Quick Action Menu from Quotes Monitor
- Quick Action Menu is revealed at a long tap on any quote



SAVE SETTINGS



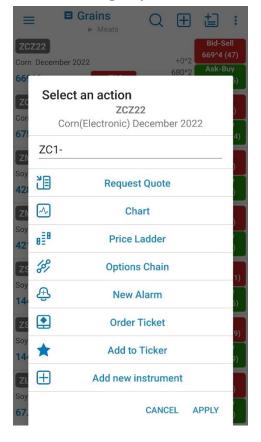




### **Quotes Actions**

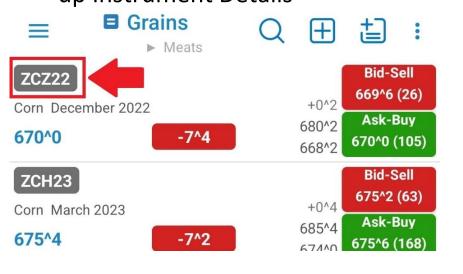
#### **Quick Action Menu**

long tap on any quote to bring up Quick Action Menu



#### **Instrument Details**

➤ tap the Instrument Symbol to bring up Instrument Details



≡ ZCZ22

Conficientiality December 2022								
	Exchange:		CBOT					
	Instrument Value:		\$33,487.50					
	Minimum tick:		0^2					
	Minimum tick value:		\$12.50					
	Daily hard limits:		627^4 - 727^4					
	Open time:		7:00:00 PM CDT					
	Close time:		1:20:00 PM CDT					
	Expiration date:		12/14/2022					
	Initial Margin:		\$2,970.00					
	Period	High	Low					
	Lifetime	766^2	369^0					
	1 Year	766^2	496^2					
	6 Months	766^2	561^6					
	3 Months	749^2	561^6					
	1 Month	699^4	604^0					
	Session	680^2	668^2					

Corn(Electronic) December 2022

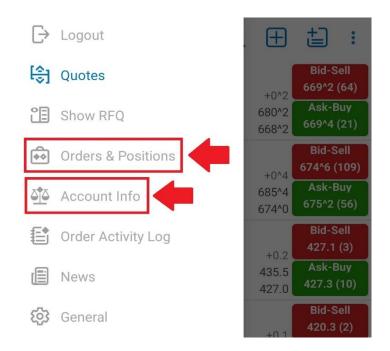
# 2. Visualize your portfolio

#### **Orders & Positions Monitor**

you can access the Orders & Positions Monitor from the vertical menu on the left

#### **Account Information**

you can access the Account Info section from the vertical menu on the left



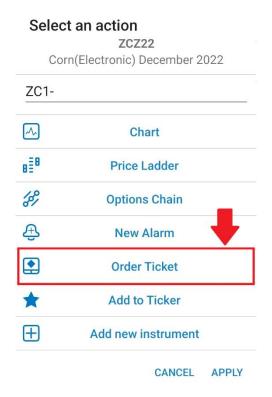
## Start trading

**How to use Order Ticket (OT)?** 

You can access Order Ticket from the following screens:

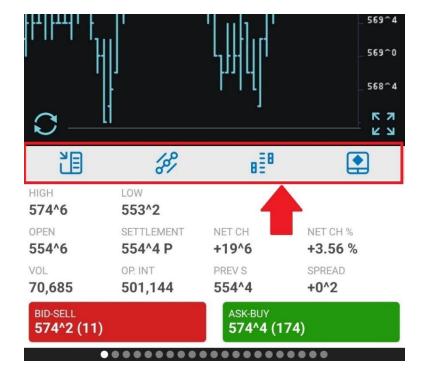
### 1. Quotes Monitor's Quick Action Menu

Quotes Monitor Screen > Long Tap on any Quote > Order Ticket



## 2.Quote Details

Quotes Monitor Screen> Tap on any Quote > Trade



## 3. Price Ladder (PL)

Quotes Monitor Screen > Tap on any Quote > Price Ladder > tap on a Price Ladder row

## 4.Full Screen Chart (FCS)

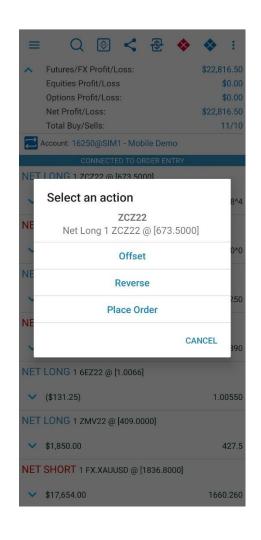
➤ Quotes Monitor Screen > tap on any Quote > tap **Chart** > double tap on Order Entry Bar

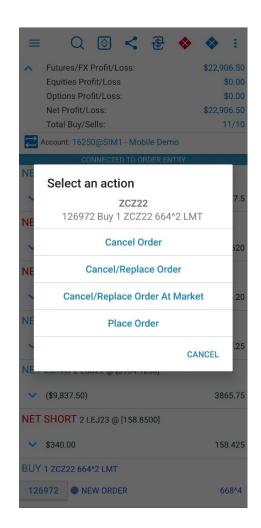


# **More Order Entry Actions**

### 1.Orders & Positions Monitor's Quick Action Menu

➤ Long tap on any order or position to bring up Quick Action Menu > tap desired OE action





#### 2. Order or Position Detail

#### **≡** Order Detail

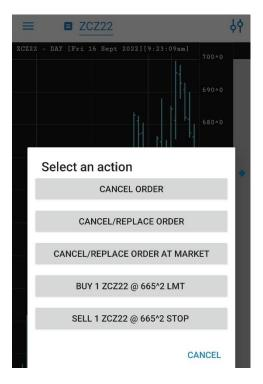
Cancel	CXL/R CX	L/R MKT	Chart	Price Ladder
ORD. TIME 09:53:30 AM	SESSION Electronic		TIME ay	GTD
SIDE Buy	QTY 1	INSTRU ESM		PRICE 4179.75
ORD. TYPE LMT				LMT. PRICE
ACCOUNT 16250	SALES CODE SC-QSTME		ENTERED BY Test101	
ORD. # 133679	STATUS  New Order		LAST 4201.25	

#### **≡** Position Detail

Offset	Reverse	e Chart	BEB Price Ladder
LAST 427.3			PROFIT/LOSS \$1,830.00
SIDE Net Long	QTY 1	INSTRUMENT ZMV22	PRICE [409.0000]
ACCOUNT 16250			SALES CODE SC-QSTME

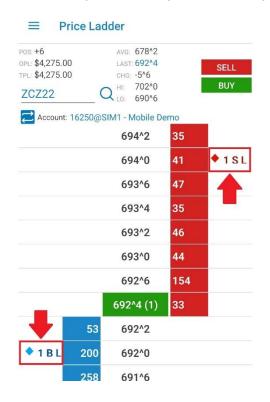
#### 3. Full Screen Chart

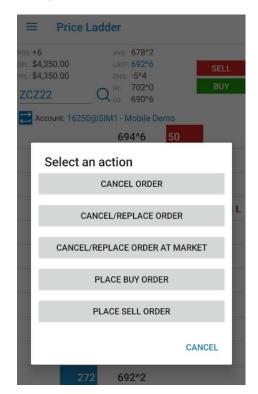
- ➤ Tap on any order symbol ◆ > tap on order description > tap desired OE action
- ➤ Double tap on any order symbol > tap desired OE action



#### 4. Price Ladder

➤ Double tap on any order symbol > tap desired OE action





### 3. Full Screen Chart

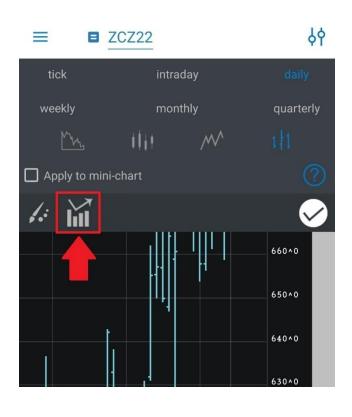
## **Zooming & Panning**

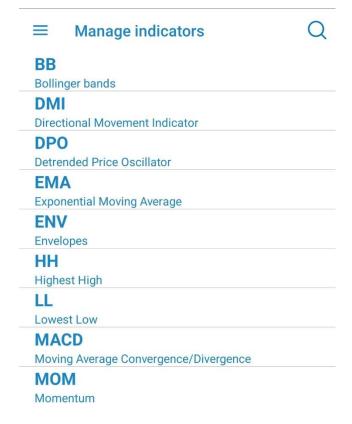
- you can Zoom In & Out by using pinch gestures;
- use panning on time scale or price scale in order to visualize different areas of your chart;



#### **Indicators**

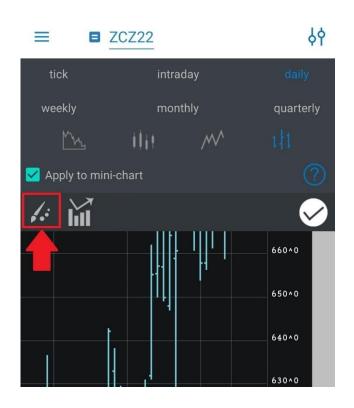
Tap  $\frac{1}{2}$  > go to to bring up a list of Indicators





### **Themes**

Tap  $\frac{1}{2}$  > go to to bring up a list of Themes





## Help inside App

For more information to access:

➤ General > **Help** section